

Nurturing Creativity through Visual Arts Activities

Wong So Lan (CCA)




Art is play: A central role in learning and developing creativity

Art is play: A central role in learning and developing creativity

- All children are creative. It will be spontaneous in their creative play which you should have experience.
- As art is play, Imaginative art experiences through playful activities help us get to better creative solutions. It plays a central role in learning and development also.
- The presentation will share some playful and imaginative learning activities. You will have a chance to taste one.

A Vocal Painting






Method 3

Further discovery

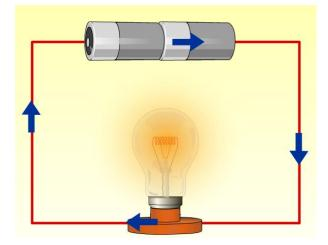
Method 2



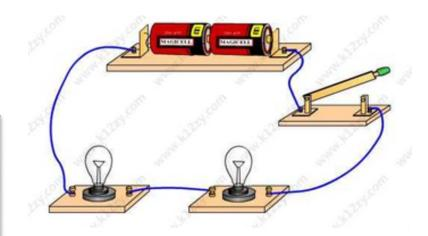
+




+ A lighted card / drawing



1. 簡單的閉合電路 (close circuit)



2.串聯電路 (series circuit)




3.並聯電路 (parallel circuit)

+ A lighted card / drawing

Create a card / drawing with light(s). Materials are as follows:


- 1. A roll of copper foil tape
- 2. One pack of LED bulbs
- 3. CR2032 lithium battery
- 4. Drawing paper
- 5. Sign pan / marker











Make a drawbot

Materials are as follows

- 1 motor
 Sign pen / marker
- 1 battery case
 White newspaper
- 1 roll of tape




Create a Stop Motion

- A camera / mobile phone
- A tripod (required)
- A notebook









Showcases (2018-19)

4-10-2018	5-10-2018
G1_P4_MA_密鋪圖形	G4_P6_GS_簡單機械
Close-paved graphics	Simple machines
G2_P3_CHI_反斗動物園	G5_P6_MA_繡曲線
Vitality Zoo	Embroidery curve
G3_P2_MA_認識對稱	G6_P6_CHI_步移法
Understanding symmetry	Writing by walking

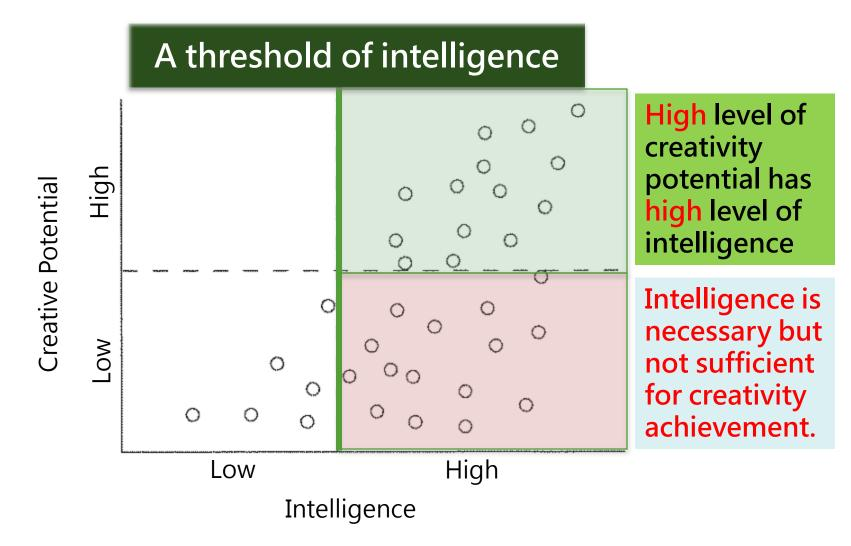


Fig1.1 Scatterplot showing that creative potential is more likely to be high with high intelligence

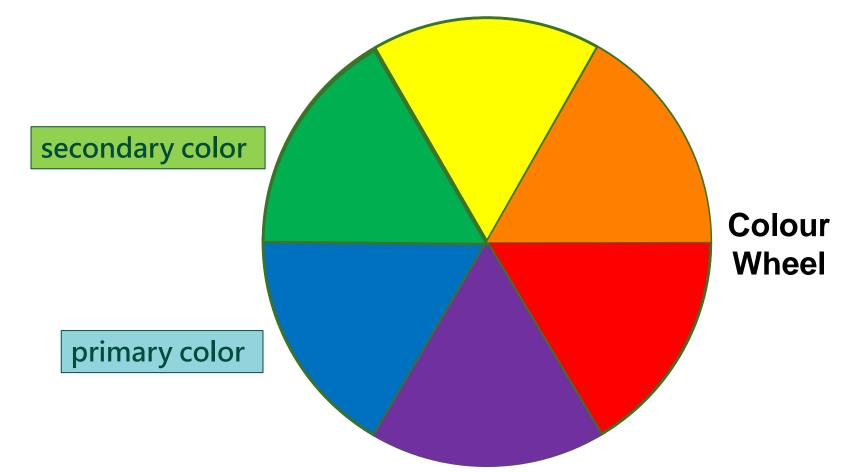
(Runco, 2007, p.7)

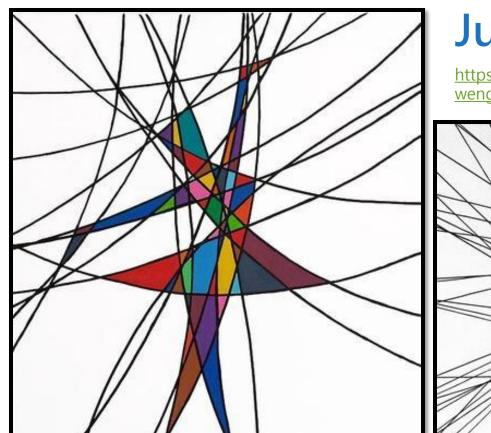
Unconscious painting

- Dot, line, face creation
- Material: drawing paper, sign pen/ marker
- 1. Choose 1 pen draw 20 dots
- 2. Use a straight / curve lines to connect the dots
- 3. Move the paper, imagine an image (face) within the lines

Unconscious painting

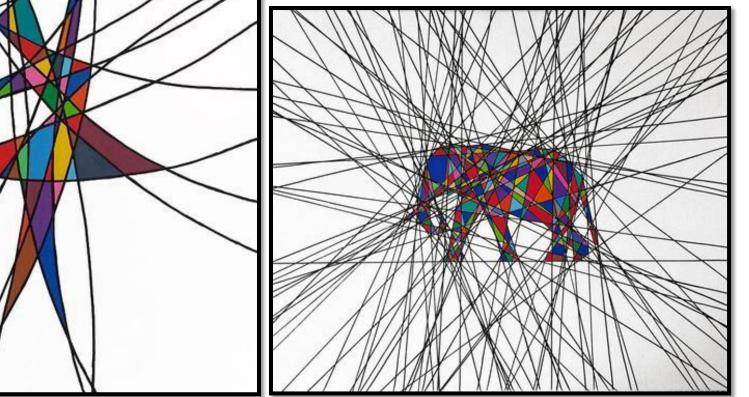
4. Use primary & secondary color to fill the image





Julien Wenger

https://www.artpeoplegallery.com/julienwenger-geometric-art/



4. Use primary & secondary color to fill the image

+ End of the presentation